

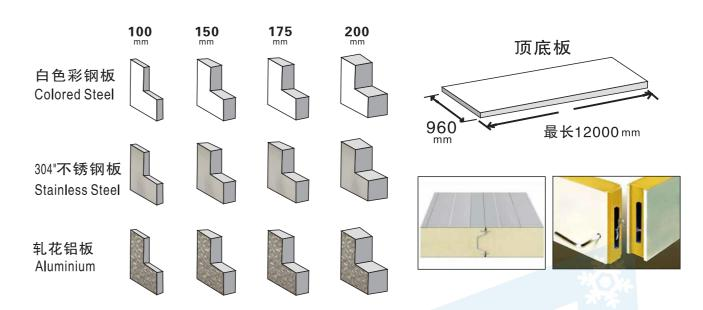
Company Factor

| Company Products |









冷库板规格与技术参数 Specification And Technical Parameters Of cold Storage Panels

芯材 Core Material	芯材 Core Mat <mark>erial</mark>	pur		
	芯材密度 Density of Core Material	38kg/m³ ~60kg/m³		
	耐温范围 Scope of Heat-Resistant	-60°C ~ +70°C		
面料 Surface Material	不锈钢板 Stainless Steel Sheet /彩钢板 color steel sheet/镀锌钢板 Galvanized Steel Sheet			
	厚度 Thickness	0.5~0.8mm(可定制 Customize)		
	涂层 Coating	PE或其他 (可定制 Customize)		
其它面料 Other Surface Material	根据客户要求定制 Customize			
规格 Specification	长度 Length	≤12150mm		
	宽度 Width	960mm		
	厚度 Thickness	100,150,175,200mm		



|| Company Products ||

| Company Products |

冷库门配置 Refrigerator Door Configuration

门洞尺寸 Door opening dimension		门板尺寸Door panel dimension		
1200mmx2000mm 1500mmx2200mm 1800mmx2400mm		1300mmx2000mm 1600mmx2200mm 1900mmx2400mm		
其他不同尺寸可定制		different dimension can be custom		
面板材料:	不锈钢或彩钢板 其他种类面板材料 可以定制	panel material:	stainless steel or colored steel sheet other kinds of steel sheet can be custom	
产品统一配置:	①铝合金专用滑道 ②库内安全逃生装置 ③不锈钢锁环、门件、 手柄、螺丝 ④专用门封条 ⑤硬质聚氨酯(PU)保温 层,高压注射发泡 ⑥专用断冷桥门框 (PVC/断桥铝) ⑦推拉门专用侧滑道	Product unified configurati– on:	1 Aluminum alloy Slide way 2 Emergency escape Device 3 Stainless Steel Lock, Door accessories, Door Handles, Screws 4 Professional Door seal strip 5 Rigid polyurethane (PU) insulation layer, High pressure injection foaming 6 Professional Cold— bridge disconnect Doorpost (PVC/ aluminum) 7 Sideslip slideway Device of Sliding door	

H系列手动/电动平移门 H Series Manual/Automatic Sliding Door





L系列手动/电动平移门 L Series Manual/Automatic Sliding Door







||Company Products||

| Products Accesspries |

HR系列手动/电动平移门 HR Series Manual/Automatic Sliding Door





铰链式平开门 Hinged Door








Hanging Bracket 吊架



PM Motor 同步永磁电机



The Main Slide Way 主滑道



Door Wheel 门轮



Power Cut Off
Protection
锁门断电保护装置




Stopper 门锁挡铁



Outside Door Handle 外开门把手



Holder Device 压紧器



Broken Bridge Aluminum Doorpost 断桥铝门口



Wheel Dragging Device 拖轮器



Door Seal Strip (at bottom of the door) 门封条



Emergency Escape Night Shining Handwheel 库内逃生夜明手轮